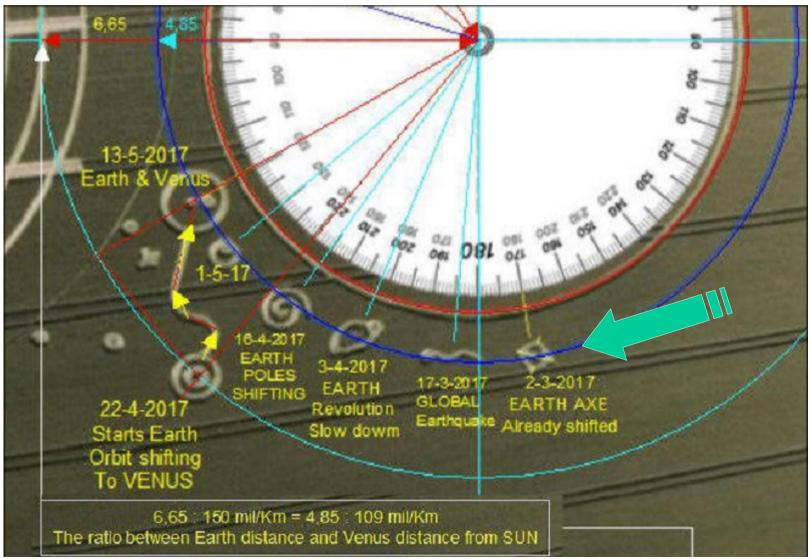



the 22-7-2008 crop circle The first sign is the Earth with the equator and a small sign of the axis is shown also



From the 22-7-2008 crop circle

The first sign is pointing the 2 march 2017 and Earth axis seems to be out






From the 22-7-2008 crop circle

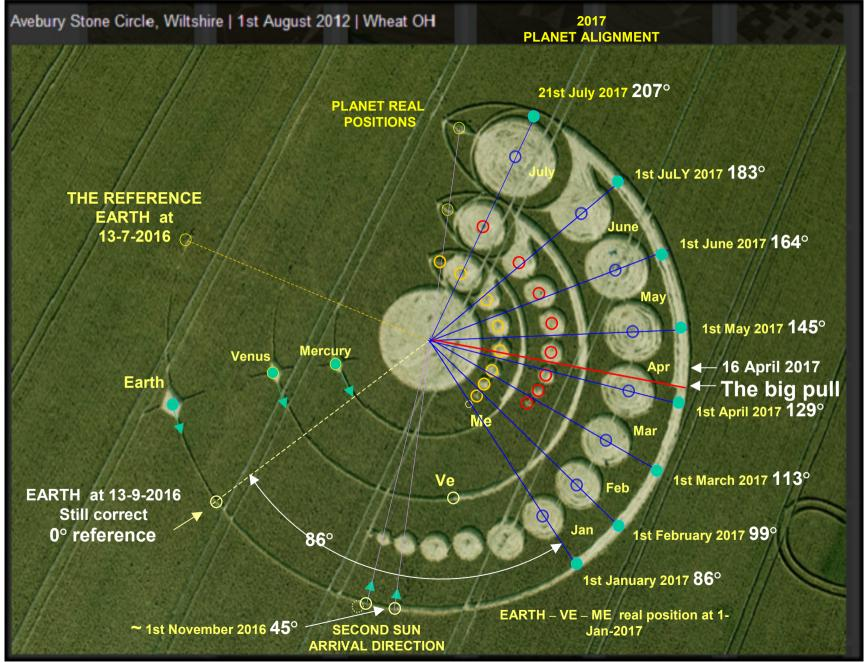
On the 2nd march 2017 earth axis is showing a 12,8° from the

vertical while it shows a 23,7° in respect to the center (with accurate graphical acceptance from the figure). Normal axis is 23,27°



From the 1st August 2012 crop circle

On the 1st march 2017 date we measure a 113° rotation in respect to the 13-sept 2016



From the "BIG PULL" FILE and from the Excel sheet calculation

The 2 march 2017 earth axis is the same as the 1st March

A 14,9° DIFFERENCE on the apparent axis inclination

	01/03/2017	03/01/2017	113,56	-19,87	171,35	-4,97	57,79444	-14,90000
\langle	02/03/2017	4/01/2017	114,57	-19,61	172,36	-4,71	57,79056	-14,90000
						Earth axis EX-	DEGREES	
		Earth real position	REAL	Earth REAL		THEORETICAL	POSITION	DIFFERENCE ON
		on the orbit toward	rivolution	apparent AXIS	THEORETICAL	apparent AXIS	DIFFERENCE	APPARENT AXIS
	DATE	the Sun	degrees	inclination	rivolution degrees	inclination	ON ORBIT	INCLINATION
	13/09/2016		-	mennation	0	memation		
			0,00	0.00	-	0.00	0,0	0,0
	06/10/2016	05/10/2016	22,31	-3,36	23,32	-3,62	1,0	0,3
	01/11/2016	27/10/2016	44,61	-9,05	49,68	-10,34	5,1	1,3
	01/12/2016	18/11/2016	66,92	-14,74	80,1	-18,1	13,2	3,4
	01/01/2017	07/12/2016	86,18	-19,65	111,53	-20,39	25,3	0,7
	01/02/2017	20/12/2016	99,36	-23,01	143,97	-12,29	44,6	-10,7
<	01/03/2017	▶ ▲ 03/01/2017	113,56	-19,87	171,35	-4,97	57,8	▶ -14,9
	01/04/2017	19/01/2017	129,78	-15,69	202,78	3	73,0	-18,7
	16/04/2017	27/01/2017	137,89	-13,60	218	6,76	80,1	-20,4
	22/04/2017	30/01/2017	140,93	-90,00	224	8,26	83,1	
	01/05/2017	03/02/2017	144,99		233		88,0	
	01/06/2017		164		264		100,0	
	01/07/2017	13/03/2017	183		295		112,0	
	21/07/2017	05/04/2017	207		315		108,0	
	21/07/2017	00/04/2017	201		515		100,0	



22-7-2008 CROP

a 12,8° axis inclination [provided the graphical approximation]

towars to:

1-8-2012 CROP

a 14,9° DIFFERENCE on the apparent axis inclination from the variation of the orbit SLOWING DOWN calculations

Well...these similarities:

23,7° → 23,27°

14,9° → 12,8°

Does this can be a matter of case? or the Angels are telling us something? And all the crops are related together? Easy answer